



OKLAHOMA HORSE RACING COMMISSION
AUDIT REPORT OF GAMING OPERATIONS
WILL ROGERS DOWNS AND
REMINGTON PARK

Contract Audit

May 2019

Cindy Byrd, CPA
State Auditor & Inspector

OKLAHOMA HORSE RACING COMMISSION AUDIT REPORT OF GAMING OPERATIONS WILL ROGERS DOWNS AND REMINGTON PARK MAY 2019



Cindy Byrd, CPA | State Auditor & Inspector

2300 N. Lincoln Blvd., Room 123, Oklahoma City, OK 73105 | 405.521.3495 | www.sai.ok.gov

June 13, 2019

TO THE MEMBERS OF THE OKLAHOMA HORSE RACING COMMISSION

Transmitted herewith is the Audit Report of Gaming Operations for Will Rogers Downs and Remington Park for the month of May 2019. The report is the result of our monitoring and data accumulation in accordance with the State Auditor and Inspector's contract with the Oklahoma Horse Racing Commission (OHRC) and Title 3A of the Oklahoma Statutes for Gaming.

The goal of the State Auditor and Inspector is to promote accountability and fiscal integrity in state and local government. Maintaining our independence as we provide this service to the taxpayers of Oklahoma is of utmost importance.

We wish to take this opportunity to express our appreciation for the assistance and cooperation extended to our Office during our engagement.

Sincerely,

CINDY BYRD, CPA

OKLAHOMA STATE AUDITOR & INSPECTOR



TABLE OF CONTENTS

	PAGE
STATE AUDITOR AND INSPECTOR LETTER	4
TOTAL GAMING REVENUE	5
COMPARISON OF PRIOR MONTH AND PRIOR YEAR	6
YEAR TO DATE GAMING TOTALS	7
WILL ROGERS DOWNS REVENUE	8
REMINGTON PARK REVENUE	9
PRIOR TWEI VE MONTH GRAPH	10



Cindy Byrd, CPA | State Auditor & Inspector

2300 N. Lincoln Blvd., Room 123, Oklahoma City, OK 73105 | 405.521.3495 | www.sai.ok.gov

TO THE MEMBERS OF THE OKLAHOMA HORSE RACING COMMISSION

We performed an audit in accordance with the OHRC Gaming Contract and Title 3A of the Oklahoma Statutes for Gaming. The information presented in this report is derived from gaming data obtained from the gaming vendors and licensees located at Will Rogers Downs and Remington Park for the month of May 2019.

Because our procedures do not constitute an audit conducted in accordance with generally accepted auditing standards, we do not express such an opinion on the information. This report relates only to this information and does not extend to any financial statements of the racetracks or racinos.

In planning and performing these procedures, we considered the internal control structure of the gaming departments; however, our procedures were substantially less in scope than the procedures we would have applied if we had been engaged to express an opinion on the internal controls. Accordingly, we do not express an opinion on their internal control structure.

Sincerely,

CINDY BYRD, CPA

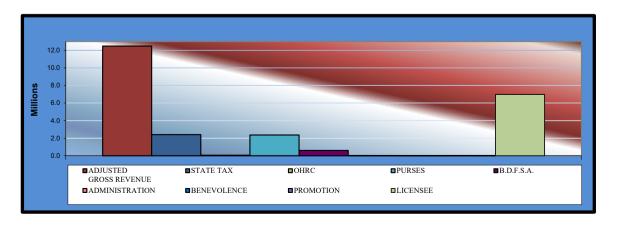
OKLAHOMA STATE AUDITOR & INSPECTOR

June 13, 2019



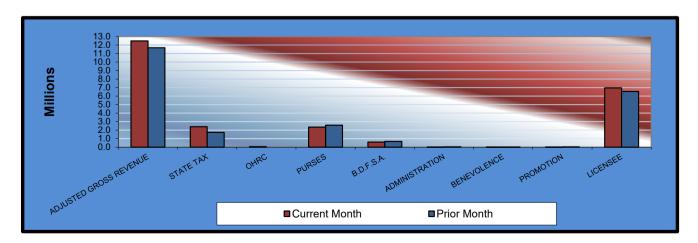
Gaming at Oklahoma Horse Racing Tracks Will Rogers Downs and Remington Park Total Gaming Revenue May 2019

	<u>TOTAL</u>	WILL ROGERS DOWNS	REMINGTON PARK
Gaming Days This Month	62	31	31
Adjusted Gross Revenue	<u>\$12,484,009.50</u>	<u>\$1,804,195.73</u>	<u>\$10,679,813.77</u>
State Tax			
General Revenue Fund	289,134.54	21,650.36	267,484.18
Education Reform	2,120,319.95	158,769.23	1,961,550.72
Oklahoma Horse Racing Commission	62,420.04	9,020.98	53,399.06
Purse Fund			
<u>Purses</u>			
Thoroughbred	1,239,423.08	194,244.15	1,045,178.93
Quarterhorse	1,001,642.66	177,833.93	823,808.73
Paint & Appaloosa	120,382.11	19,759.29	100,622.82
Breeding Development Fund			
Special Account			
Thoroughbred	244,164.32	23,443.30	220,721.02
Quarterhorse	333,586.05	18,084.83	315,501.22
Paint & Appaloosa	27,976.60	2,009.42	25,967.18
<u>Administration</u>			
Thoroughbred	15,216.30	2,232.71	12,983.59
Quarterhorse	13,694.65	2,009.42	11,685.23
Paint & Appaloosa	1,521.64	223.28	1,298.36
<u>Benevolence</u>			
Thoroughbred	7,608.10	1,116.31	6,491.79
Quarterhorse	6,847.35	1,004.73	5,842.62
Paint & Appaloosa	760.82	111.64	649.18
<u>Promotions</u>			
Thoroughbred	15,216.30	2,232.71	12,983.59
Quarterhorse	13,694.65	2,009.42	11,685.23
Paint & Appaloosa	1,521.64	223.28	1,298.36
Licensee	\$6,968,878.70	\$1,168,216.74	\$5,800,661.96



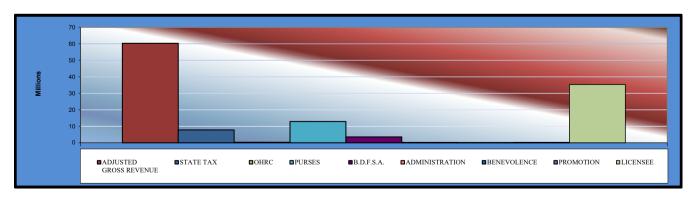
Gaming at Oklahoma Horse Racing Tracks Will Rogers Downs and Remington Park Comparison of Prior Month and Prior Year May 2019

	TOTAL	PRIOR MONTH	% <u>CHANGE</u>	May <u>2018</u>	% <u>CHANGE</u>
Gaming Days	62	60	3.33%	62	0.00%
Adjusted Gross Revenue	\$12,484,009.50	\$11,679,946.19	6.88%	\$12,175,054.24	2.54%
State Tax					
General Revenue Fund	289,134.54	208,058.01	38.97%	275,444.26	4.97%
Education Reform	2,120,319.95	1,525,758.69	38.97%	2,019,924.58	4.97%
Eddodion Rolom	2,120,010.00	1,020,700.00	00.07 70	2,010,024.00	7.07 70
Oklahoma Horse Racing					
Commission	62,420.04	58,399.73	6.88%	60,875.28	2.54%
Purse Fund					
Purses					
Thoroughbred	1,239,423.08	1,356,153.12	-8.61%	1,180,861.72	4.96%
Quarterhorse	1,001,642.66	1,090,098.12	-8.11%	985,740.47	1.61%
Paint & Appaloosa	120,382.11	131,468.09	-8.43%	124,778.86	-3.52%
Breeding Development Fund					
Special Account					
Thoroughbred	244,164.32	271,339.22	-10.02%	277,836.81	-12.12%
Quarterhorse	333,586.05	374,645.07	-10.96%	327,088.22	1.99%
Paint & Appaloosa	27,976.60	31,281.10	-10.56%	21,090.99	32.65%
<u>Administration</u>					
Thoroughbred	15,216.30	16,692.23	-8.84%	14,961.01	1.71%
Quarterhorse	13,694.65	15,023.00	-8.84%	13,464.89	1.71%
Paint & Appaloosa	1,521.64	1,669.22	-8.84%	1,496.12	1.71%
<u>Benevolence</u>					
Thoroughbred	7,608.10	8,346.10	-8.84%	7,480.48	1.71%
Quarterhorse	6,847.35	7,511.50	-8.84%	6,732.43	1.71%
Paint & Appaloosa	760.82	834.61	-8.84%	748.04	1.71%
<u>Promotions</u>					
Thoroughbred	15,216.30	16,692.23	-8.84%	14,961.01	1.71%
Quarterhorse	13,694.65	15,023.00	-8.84%	13,464.89	1.71%
Paint & Appaloosa	1,521.64	1,669.22	-8.84%	1,496.12	1.71%
Licensee	\$6,968,878.70	\$6,549,283.93	6.41%	\$6,826,608.06	2.08%



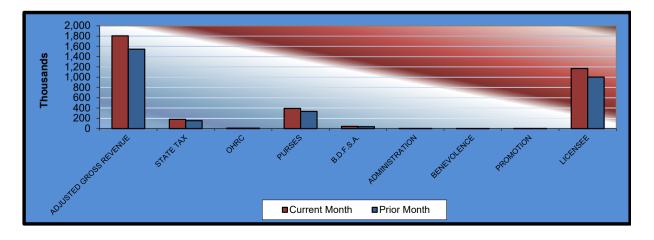
Gaming at Oklahoma Horse Racing Tracks Will Rogers Downs and Remington Park Year to Date Gaming Totals Comparison May 2019

	WILL ROGERS	REMINGTON	2019	2018	%
	DOWNS	PARK	TOTAL	TOTAL	CHANGE
Gaming Days This Year	151	151	302	302	0.00%
- ,					
Adjusted Gross Revenue	\$8,410,836.62	<u>\$51,861,443.16</u>	\$60,272,279.78	\$59,780,447.17	0.82%
State Tax					
General Revenue Fund	100,930.07	835,843.29	936,773.36	912,574.55	2.65%
Education Reform	740,153.64	6,129,517.49	6,869,671.13	6,692,213.24	2.65%
Oklahoma Horse Racing Commission	42,054.19	259,307.20	301,361.39	298,902.26	0.82%
Purse Fund					
Purses					
 Thoroughbred	905,531.61	5,814,094.95	6,719,626.56	6,605,180.84	1.73%
Quarterhorse	829,030.03	4,691,864.54	5,520,894.57	5,500,856.16	0.36%
Paint & Appaloosa	92,114.41	573,080.39	665,194.80	698,584.28	-4.78%
Breeding Development Fund	·	·	•	·	
Special Account					
Thoroughbred	109,288.30	1,395,625.97	1,504,914.27	1,572,405.78	-4.29%
Quarterhorse	84,308.11	1,796,884.29	1,881,192.40	1,858,971.94	1.20%
Paint & Appaloosa	9,367.48	147,891.71	157,259.19	119,174.41	31.96%
<u>Administration</u>					
Thoroughbred	10,408.43	73,945.86	84,354.29	83,872.69	0.57%
Quarterhorse	9,367.57	66,551.27	75,918.84	75,485.38	0.57%
Paint & Appaloosa	1,040.85	7,394.58	8,435.43	8,387.29	0.57%
Benevolence					
Thoroughbred	5,204.16	36,972.92	42,177.08	41,936.33	0.57%
Quarterhorse	4,683.79	33,275.64	37,959.43	37,742.72	0.57%
Paint & Appaloosa	520.42	3,697.30	4,217.72	4,193.63	0.57%
<u>Promotions</u>					
Thoroughbred	10,408.43	73,945.86	84,354.29	83,872.68	0.57%
Quarterhorse	9,367.57	66,551.27	75,918.84	75,485.38	0.57%
Paint & Appaloosa	1,040.85	7,394.58	8,435.43	8,387.29	0.57%
Licensee	\$5,446,016.71	\$29,847,604.05	35,293,620.76	\$35,102,220.32	0.55%



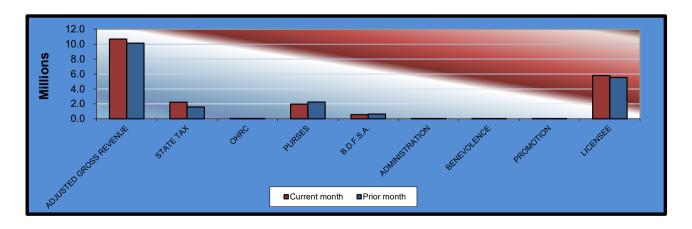
Gaming at Oklahoma Horse Racing Tracks Will Rogers Downs and Remington Park Will Rogers Downs Revenue May 2019

Will Rogers Downs Gaming Days	CURRENT MONTH 31	PRIOR MONTH 30	% <u>CHANGE</u> 3.33%	May <u>2018</u> 31	% CHANGE 0.00%
Carring Days	01	00	0.0070	01	0.0070
Adjusted Gross Revenue	\$1,804,195.73	\$1,545,133.90	16.77%	\$1,818,897.00	-0.81%
State Tax					
General Revenue Fund	21,650.36	18,541.61	16.77%	21,826.76	-0.81%
Education Reform	158,769.23	135,971.78	16.77%	160,062.94	-0.81%
Oldskame Harra Bastan					
Oklahoma Horse Racing Commission	9,020.98	7,725.67	16.77%	9,094.49	-0.81%
Commission	9,020.90	1,123.01	10.77 /0	9,094.49	-0.0170
Purse Fund					
<u>Purses</u>					
Thoroughbred	194,244.15	166,352.98	16.77%	195,827.00	-0.81%
Quarterhorse	177,833.93	152,299.13	16.77%	179,283.01	-0.81%
Paint & Appaloosa	19,759.29	16,922.11	16.77%	19,920.33	-0.81%
Breeding Development Fund					
Special Account					
Thoroughbred	23,443.30	20,077.08	16.77%	23,634.30	-0.81%
Quarterhorse	18,084.83	15,488.01	16.77%	18,232.17	-0.81%
Paint & Appaloosa	2,009.42	1,720.85	16.77%	2,025.80	-0.81%
Administration					
Thoroughbred	2,232.71	1,912.10	16.77%	2,250.88	-0.81%
Quarterhorse	2,009.42	1,720.89	16.77%	2,025.78	-0.81%
Paint & Appaloosa	223.28	191.21	16.77%	225.12	-0.82%
Benevolence					
Thoroughbred	1,116.31	956.04	16.76%	1,125.42	-0.81%
Quarterhorse	1,004.73	860.44	16.77%	1,012.88	-0.80%
Paint & Appaloosa	111.64	95.60	16.78%	112.53	-0.79%
<u>Promotions</u>					
Thoroughbred	2,232.71	1,912.10	16.77%	2,250.88	-0.81%
Quarterhorse	2,009.42	1,720.89	16.77%	2,025.78	-0.81%
Paint & Appaloosa	223.28	191.21	16.77%	225.12	-0.82%
Licensee	\$1,168,216.74	\$1,000,474.20	16.77%	\$1,177,735.81	-0.81%



Gaming at Oklahoma Horse Racing Tracks Will Rogers Downs and Remington Park Remington Park Revenue May 2019

Remington Park	CURRENT	PRIOR	%	May	%
Gaming Days	<u>MONTH</u> 31	<u>MONTH</u> 30	<u>CHANGE</u> 3.33%	2018 31	<u>CHANGE</u> 0.00%
Gailing Days	31	30	3.33 //	31	0.00 /0
Adjusted Gross Revenue	10,679,813.77	10,134,812.29	5.38%	\$10,356,157.24	3.13%
Adjusted Gross Revende	10,079,010.77	10, 104,012.23	3.3070	ψ10,550,157.24	3.1370
State Tax					
General Revenue Fund	267,484.18	189,516.40	41.14%	253,617.50	5.47%
Education Reform	1,961,550.72	1,389,786.91	41.14%	1,859,861.64	5.47%
Oklahoma Horse Racing					
Commission	53,399.06	50,674.06	5.38%	51,780.79	3.13%
	,	,		,	
Purse Fund					
<u>Purses</u>					
Thoroughbred	1,045,178.93	1,189,800.14	-12.16%	985,034.72	6.11%
Quarterhorse	823,808.73	937,798.99	-12.16%	806,457.46	2.15%
Paint & Appaloosa	100,622.82	114,545.98	-12.16%	104,858.53	-4.04%
Breeding Development Fund					
Special Account					
Thoroughbred	220,721.02	251,262.14	-12.16%	254,202.51	-13.17%
Quarterhorse	315,501.22	359,157.06	-12.16%	308,856.05	2.15%
Paint & Appaloosa	25,967.18	29,560.25	-12.16%	19,065.19	36.20%
<u>Administration</u>					
Thoroughbred	12,983.59	14,780.13	-12.16%	12,710.13	2.15%
Quarterhorse	11,685.23	13,302.11	-12.16%	11,439.11	2.15%
Paint & Appaloosa	1,298.36	1,478.01	-12.15%	1,271.00	2.15%
Benevolence					
Thoroughbred	6,491.79	7,390.06	-12.16%	6,355.06	2.15%
Quarterhorse	5,842.62	6,651.06	-12.16%	5,719.55	2.15%
Paint & Appaloosa	649.18	739.01	-12.16%	635.51	2.15%
<u>Promotions</u>					
Thoroughbred	12,983.59	14,780.13	-12.16%	12,710.13	2.15%
Quarterhorse	11,685.23	13,302.11	-12.16%	11,439.11	2.15%
Paint & Appaloosa	1,298.36	1,478.01	-12.15%	1,271.00	2.15%
Licensee	\$5,800,661.96	\$5,548,809.73	4.54%	\$5,648,872.25	2.69%



Gaming at Oklahoma Horse Racing Tracks Will Rogers Downs and Remington Park Prior Twelve Month Graph May 2019

